3-JAW CONCENTRIC GRIPPERS SERIES MGD800

PRODUCT ADVANTAGES



"The superior"

 Gripper jaws may be almost 100% longer in comparison to the benchmark

The highest force and torque measurement enables flexible for maximum dynamics

Best price/performance ratio

Reduces your investment costs and speeds the ROI for your application


Failure-free continuous operation

Our uncompromising "Made in Germany" quality guarantees up to 10 million maintenance-free cycles

SERIES CHARACTERISTICS

Installation size	Version	
MGD8XX	Ν	NC
Spring closing C		•
10 million maintenance-free cycles (max.)	•	•
Hagnetic field sensor	•	•
Clean room certified	•	•
IP 40 IP40	•	•

BENEFITS IN DETAIL



1 Removable centering sleeves

- quick and economical positioning of the gripper fingers

2 Sensing slot

- mounting and positioning of magnetic field sensors
- 3 Robust, lightweight housing - Hard-coated aluminum alloy
- 4 Energy supply
 - possible from several sides

Wedge hook mechanism synchronized the movement of the gripper jaws

- 6 Integrated gripping force safety device
 spring integrated into cylinder as energy storage (from size 803 upwards)
- 7 Position sensing
 - permanent magnet for direct monitoring of piston movement

8 Precise T-Slot guide

- high forces and moments capacity

TECHNICAL DATA

	Stroke per jaw	Gripping force	Weight	IP class
Installation size	[mm]	[N]	[kg]	
MGD801	1	30 - 34	0,025	IP40
MGD802	2	40 - 45	0,05	IP40
MGD803	3	78 - 110	0,08 - 0,115	IP40
MGD804	4	125 - 160	0,14 - 0,18	IP40
MGD806	6	240 - 295	0,26 - 0,35	IP40
MGD808	8	415 - 560	0,47 - 0,65	IP40
MGD810	10	740 - 920	0,98 - 1,16	IP40
MGD812	12	1130 - 1420	1,67 - 2	IP40

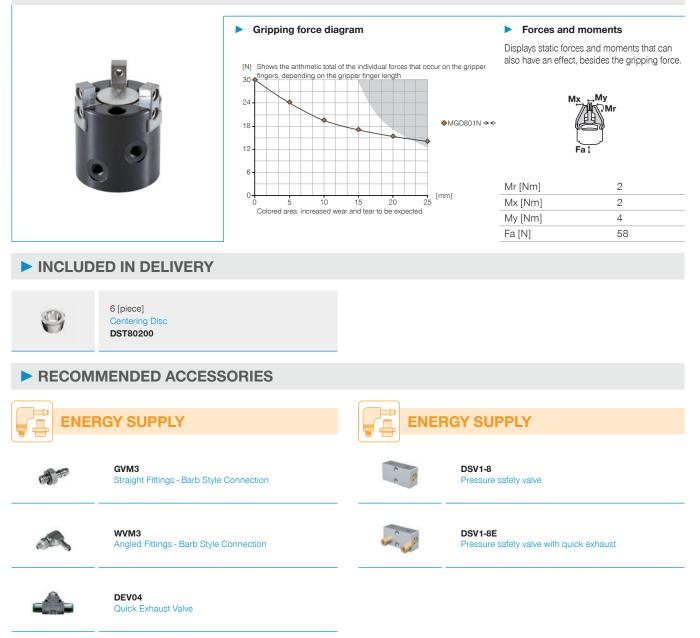
FURTHER INFORMATION IS AVAILABLE ONLINE



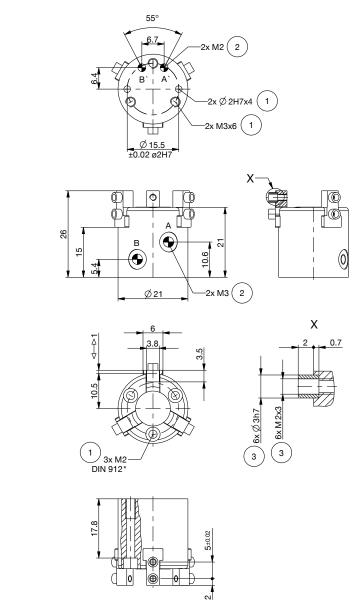
All information just a click away at: www.zimmer-group.com. Find data, illustrations, 3D models and operating instructions for your installation size using the order number for your desired product. Quick, clear and always up-to-date.

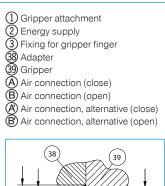
3-JAW CONCENTRIC GRIPPERS INSTALLATION SIZE MGD801

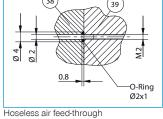
PRODUCT SPECIFICATIONS



	Technical data
Order no.	MGD801N
Stroke per jaw [mm]	1
Gripping force in closing [N]	30
Gripping force in opening [N]	34
Closing time [s]	0.01
Opening time [s]	0.01
Repetition accuracy +/- [mm]	0.02
Operating pressure min. [bar]	3
Operating pressure max. [bar]	8
Nominal operating pressure [bar]	6
Operating temperature min. [°C]	+5
Operating temperature max. [°C]	+80
Air volume per cycle [cm ³]	0.2
Clean room applications according to DIN EN ISO 14644-1	6
Protection to IEC 60529	IP40
Weight [kg]	0.025








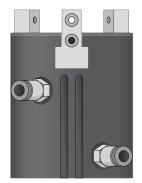
З

Data, Drawings, 3-D Models, Operating Instructions < www.zimmer-group.com

3-JAW CONCENTRIC GRIPPERS SERIES MGD800 FUNCTIONAL DESCRIPTION

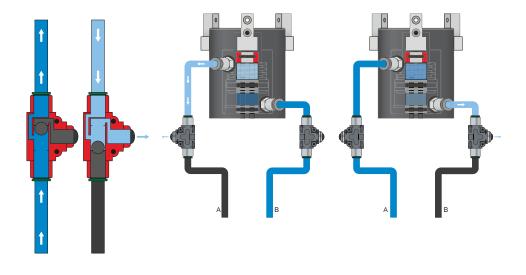






Pneumatic threaded connections

Available in straight and angled design. Can be chosen freely depending on the space conditions or installation situation.

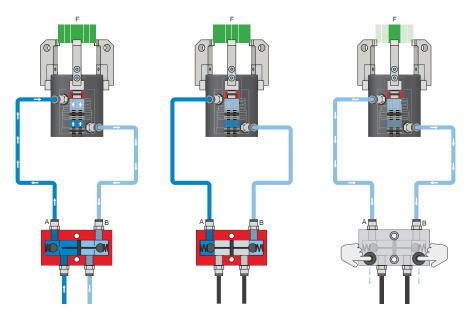


Quick exhaust valve - DEV

For rapid bleeding of the compressed air and preventing back pressure

The inline valves make a faster cycle time possible and prevent the formation of condensate in grippers with a small cylinder volume. To ensure the function, the valve must be installed as close to the gripper's air connection as possible.

ENERGY SUPPLY



Pressure safety valve – DSV

Ensures safe retention of force and position if the system pressure drops

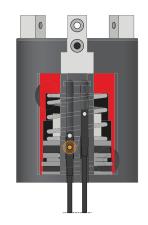
The integrated double check valve, which can be unlocked, retains the system pressure of the gripper in case of EMERGENCY STOP. To ensure the function, the valve must be installed as close to the gripper's air connection as possible. In variant E, two pushbuttons are installed that allow for controlled bleeding of the gripper.

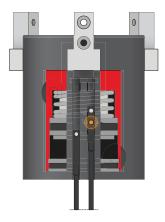
3-JAW CONCENTRIC GRIPPERS SERIES MGD800 FUNCTIONAL DESCRIPTION



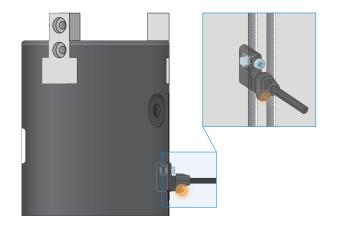
SENSORS

MFS02





MFS01

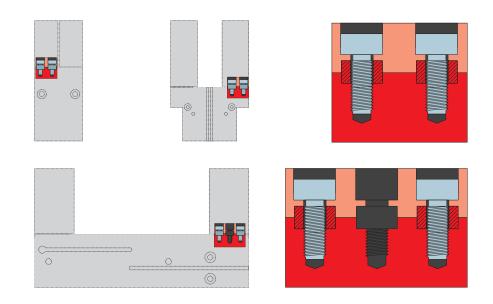


1-point magnetic field sensors - MFS

For non-contact sensing of the piston position

These sensors are installed in the C-groove of the gripper and detect the magnet attached to the piston of the gripper. To ensure use in a wide variety of space conditions, the sensors are available in two variants. While the horizontal MFS02, with straight cable outlet, disappears into the C-groove of the gripper almost completely, the vertical MFS01 is taller, but has a cable outlet that is offset at an angle of 90°. The variants are available in versions with 5 m cables with exposed leads and 0,3 m cable with connector.

CONNECTIONS / OTHER



Centering sleeves

For defined position measurement of the gripper fingers

The centering sleeves are inserted into the fits of the gripper jaws to define the position of the gripper fingers. The centering sleeves are comparable to a pin connection.