3-JAW CONCENTRIC GRIPPERS SERIES GD300

PRODUCT ADVANTAGES



"The economical"

Concentration on the essentials

The most economic type of gripping: This is how you reduce your production costs

Proven T slot guide

This established and proven guiding technology stands for the highest process reliability like no other

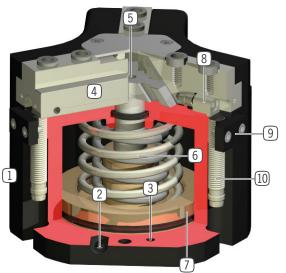
Compact structure

Reduces the interference contours for your application

SERIES CHARACTERISTICS

Installation size	Version					
GD3XX	Ν	NC	NO	S	SC	SO
Spring closing C		•			•	
Spring opening O			•			•
High-strength S				•	•	•
10 million maintenance-free cycles (max.)	•	•	•	•	•	•
+ 💬 Inductive sensor	•	•	•	•	•	•
Hagnetic field sensor	•	•	•	•	•	•
Purged air	•	•	•	•	•	•
IP 40 IP40	•	•	•	•	•	•

BENEFITS IN DETAIL



1 Robust, lightweight housing

- for direct position sensing of the gripper jaw

9 Mounting block

- mounting for inductive proximity switch (10)

TECHNICAL DATA

	Stroke per jaw	Gripping force	Weight	IP class
Installation size	[mm]	[N]	[kg]	
GD303	3	200 - 300	0,13 - 0,16	IP40
GD304	2 - 4	450 - 1500	0,22 - 0,28	IP40
GD306	3 - 6	750 - 2300	0,5 - 0,65	IP40
GD308	4 - 8	1200 - 4000	0,85 - 1,2	IP40
GD310	5 - 10	2000 - 6400	1,6 - 2,2	IP40
GD312	6 - 12	3500 - 9250	2,7 - 3,8	IP40
GD316	8 - 16	6500 - 19100	5,1 - 8	IP40
GD320	10 - 20	8200 - 18700	9,6	IP40
GD330	15 - 30	15300 - 34700	24	IP40

FURTHER INFORMATION IS AVAILABLE ONLINE



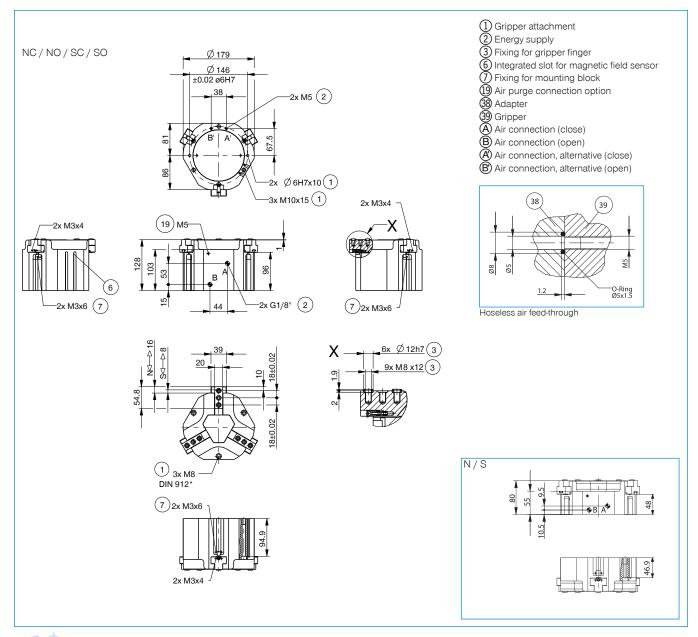
All information just a click away at: www.zimmer-group.com. Find data, illustrations, 3D models and operating instructions for your installation size using the order number for your desired product. Quick, clear and always up-to-date.

3-JAW CONCENTRIC GRIPPERS INSTALLATION SIZE GD316

PRODUCT SPECIFICATIONS



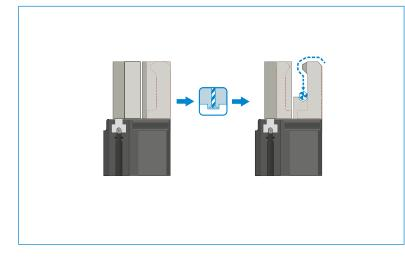
	Technical data						
Order no.	GD316N-C	GD316NC-C	GD316NO-C	GD316S-C	GD316SC-C	GD316SO-C	
Stroke per jaw [mm]	16	16	16	8	8	8	
Gripping force in closing [N]	6500	8600		14000	18700		
Gripping force in opening [N]	6600		8700	14400		19100	
Gripping force secured by spring min. [N]		2100	2100		4700	4700	
Closing time [s]	0.25	0.2	0.4	0.25	0.2	0.4	
Opening time [s]	0.25	0.4	0.2	0.25	0.4	0.2	
Repetition accuracy +/- [mm]	0.05	0.05	0.05	0.05	0.05	0.05	
Operating pressure min. [bar]	2	4	4	2	4	4	
Operating pressure max. [bar]	8	8	8	8	8	8	
Nominal operating pressure [bar]	6	6	6	6	6	6	
Operating temperature min. [°C]	+5	+5	+5	+5	+5	+5	
Operating temperature max. [°C]	+80	+80	+80	+80	+80	+80	
Air volume per cycle [cm ³]	470	960	960	470	960	960	
Protection to IEC 60529	IP40	IP40	IP40	IP40	IP40	IP40	
Weight [kg]	5.1	7.7	7.9	5.1	7.7	7.9	



3-JAW CONCENTRIC GRIPPERS SERIES GD300 FUNCTIONAL DESCRIPTION

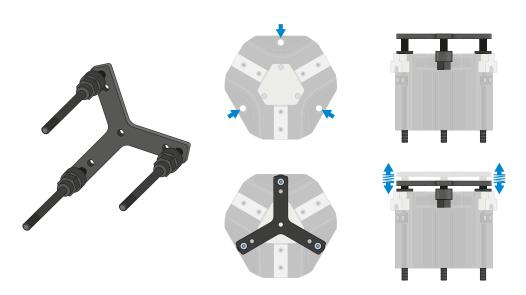


GRIPPING COMPONENTS



Universal jaws - UB300

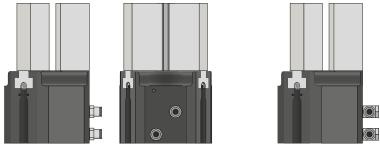
When the gripper fingers are open, the pressure piece is used for spring-supported positioning of the workpiece against a limit stop. This greatly reduces the loads on the gripper that arise during joining.

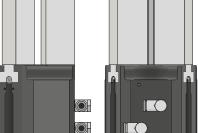


Pressure piece – ADS300

When the gripper fingers are open, the pressure piece is used for spring-supported positioning of the workpiece against a limit stop. This greatly reduces the loads on the gripper that arise during joining.

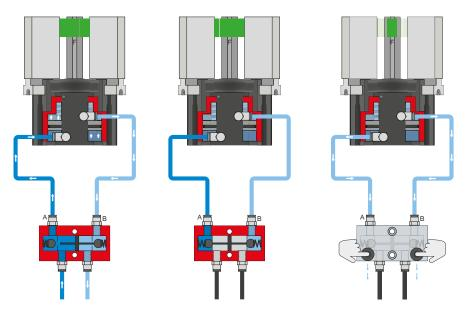
ENERGY SUPPLY





Pneumatic threaded connections

Available in straight and angled design. Can be chosen freely depending on the space conditions or installation situation.



Pressure safety valve – DSV

Ensures safe retention of force and position if the system pressure drops

The integrated double check valve, which can be unlocked, retains the system pressure of the gripper in case of EMERGENCY STOP. To ensure the function, the valve must be installed as close to the gripper's air connection as possible. In variant E, two pushbuttons are installed that allow for controlled bleeding of the gripper.

3-JAW CONCENTRIC GRIPPERS SERIES GD300 FUNCTIONAL DESCRIPTION



SENSORS



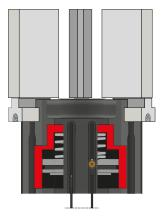
Inductive sensors – NJ

The sensor is inserted into the mounting block as far as it will go and secured. Tuning to the desired position then takes place by adjusting the cam switch. The sensors are available in versions with 5 m cables with exposed leads and 0,3 m cable with connector, as well as with direct plug orientation.

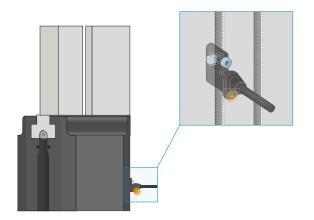
SENSORS

MFS02





MFS01



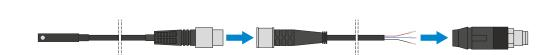
1-point magnetic field sensors - MFS

For non-contact sensing of the piston position

These sensors are installed in the C-groove of the gripper and detect the magnet attached to the piston of the gripper. To ensure use in a wide variety of space conditions, the sensors are available in two variants. While the horizontal MFS02, with straight cable outlet, disappears into the C-groove of the gripper almost completely, the vertical MFS01 is taller, but has a cable outlet that is offset at an angle of 90°. The variants are available in versions with 5 m cables with exposed leads and 0,3 m cable with connector.

3-JAW CONCENTRIC GRIPPERS SERIES GD300 FUNCTIONAL DESCRIPTION

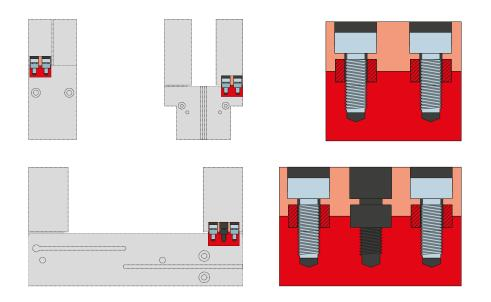




Plug-in connectors

For extending and fabricating the connection lines

Cables with a length of 10 m with exposed leads are available. Depending on the specific needs, the cables can be shortened or fabricated with connectors in sizes M12. A 5 m long cable with connector / socket is available for the IO-Link connection.



Centering sleeves

For defined position measurement of the gripper fingers

The centering sleeves are inserted into the fits of the gripper jaws to define the position of the gripper fingers. The centering sleeves are comparable to a pin connection.